

Ceramics Day

26 June 2018





Table of Contents

Section I	SCG Portfolio in Ceramic Business		
	Key Investment Milestones		
	Current Position		
Section II	Basic Knowledge		
	Demand & Supply		
	 Product Portfolio & Segmentation 		
	Ceramic Production Process		
Section III	Key Movements for Thailand Business		
	Amalgamation and Timeline		
	Strategic Directions		
	 Optimization Value of Core Business 		
	A corotive Value Creation		

Accretive Value Creation

SCG

Section I: SCG Portfolio in Ceramic Business



ใส่ใจทกเรื่อม กระเมื่อมไสสไก้

₩ MARIWA

SCG Investment Milestones in Ceramic Business



<u>1997 & 1998</u> :

- Acquired The Siam Ceramic Group Industries Co.,Ltd (SGI)
- Invested in 51.0% share stake of Sosuco Ceramic Co., Ltd (SSC)

2008 : Acquired Thai-German Ceramic Industry Public Company Limited (TGCI)

<u>2008</u> : Acquired Mariwasa Siam Ceramics, Inc. (MSC) Leading ceramic tiles in Philippine

<u>2011</u>: Acquired PT Keramika Indonesia Assosiasi (KIA Group) Leading ceramic company in Indonesia



<u>2013</u> : Acquired Prime Group The 1 number ceramic company in Vietnam



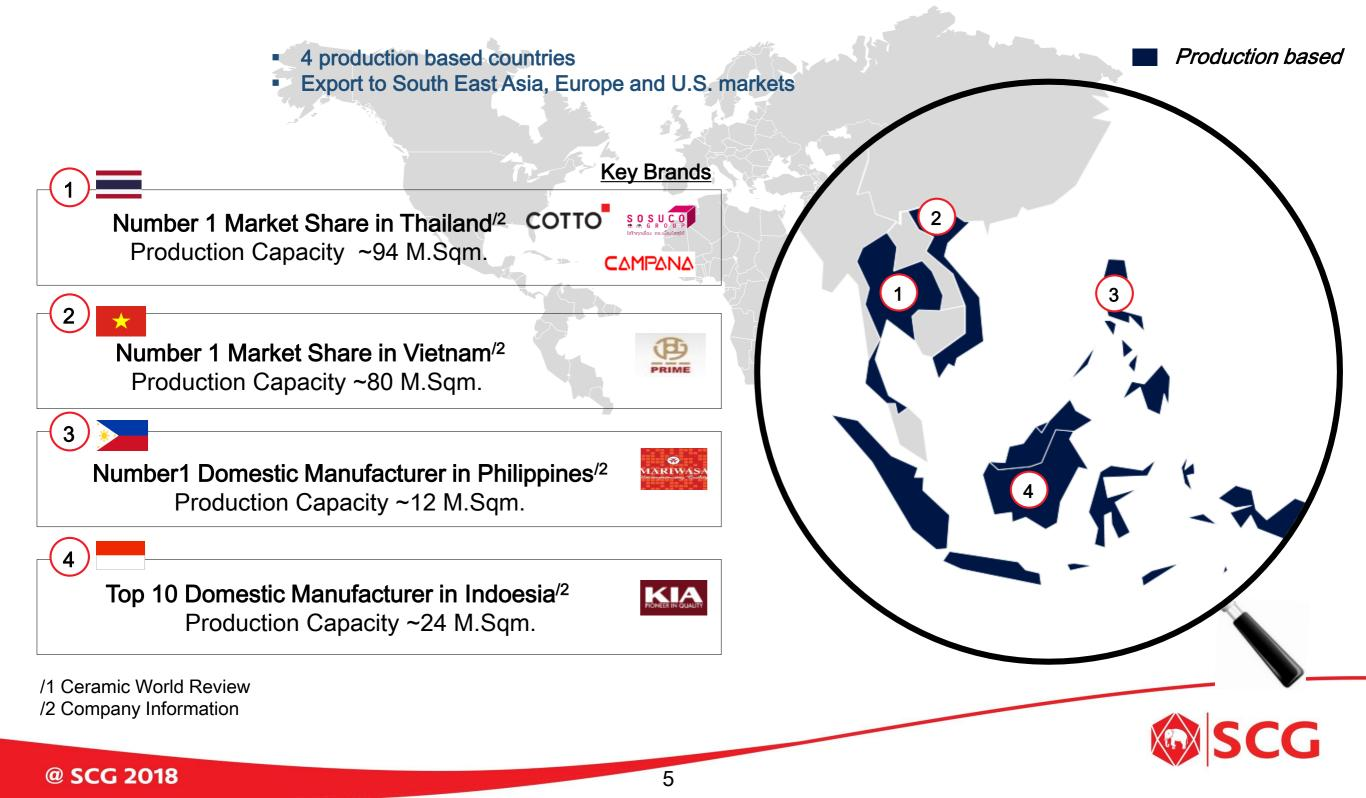
<u>2014</u> : Gemago Co.,Ltd. (GMG) Ceramic distributor for SCG ceramics company




Current Position

The largest regional ceramic producer^{/1} with total production capacity of 210 M.Sqm./year

(No.2 PT MULIAKERAMIK in Indonesia with 80 M.Sqm/year , No.3 Dynasty in Thailand with 69 M.Sqm/year)



Section II: Basic Knowledge



Demand & Supply

Growing market in Vietnam, Philippines, and Indonesia while oversupply in all countries

Demand vs Supply (unit: M.Sqm.)		Market Situation	
Thailand	Oversupply152 vs 206 in 2017	 Remaining soft in consumption -5% ^{/1} CAGR 2013-2016 	
Vietnam	 Oversupply 279 vs 444 in 2017	 Rising in consumption 13%^{/2} CAGR 2013-2016 	
Philippines	 Import dominated country Consumption 69 Manufacturing supply 15 	 Growing market with increasing trend of imported ceramic consumption 19% ^{/2} CAGR 2013-2016 	
Indonesia	Oversupply177 vs 526 in 2017	 Large market with sign of recovering in consumption 2% ^{/2} CAGR 2013-2016 	

/2 Ceramic World review

Section II: Basic Knowledge

Product Portfolio and Segmentation (1)

Variety of product and application portfolio serving customer needs in all segmentations









COTTO Italia



Glass Tile

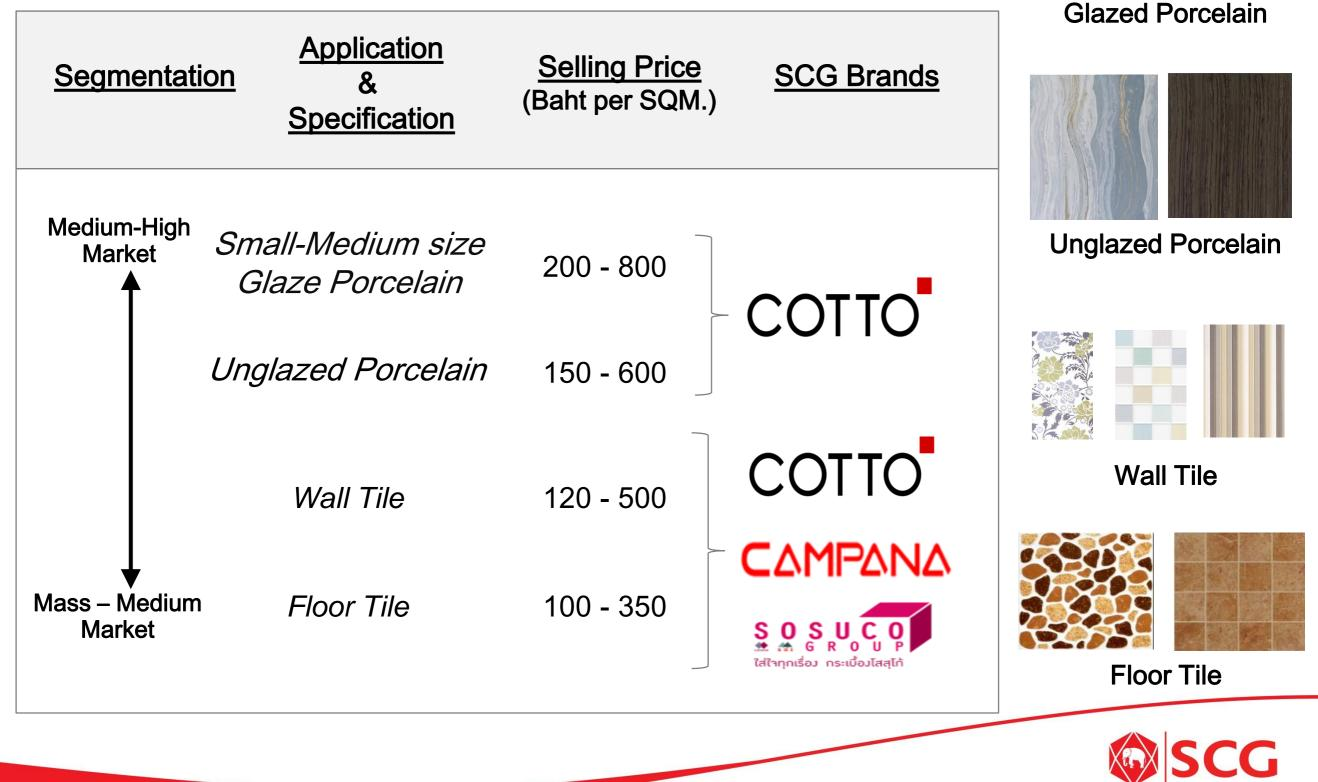


Mosaic



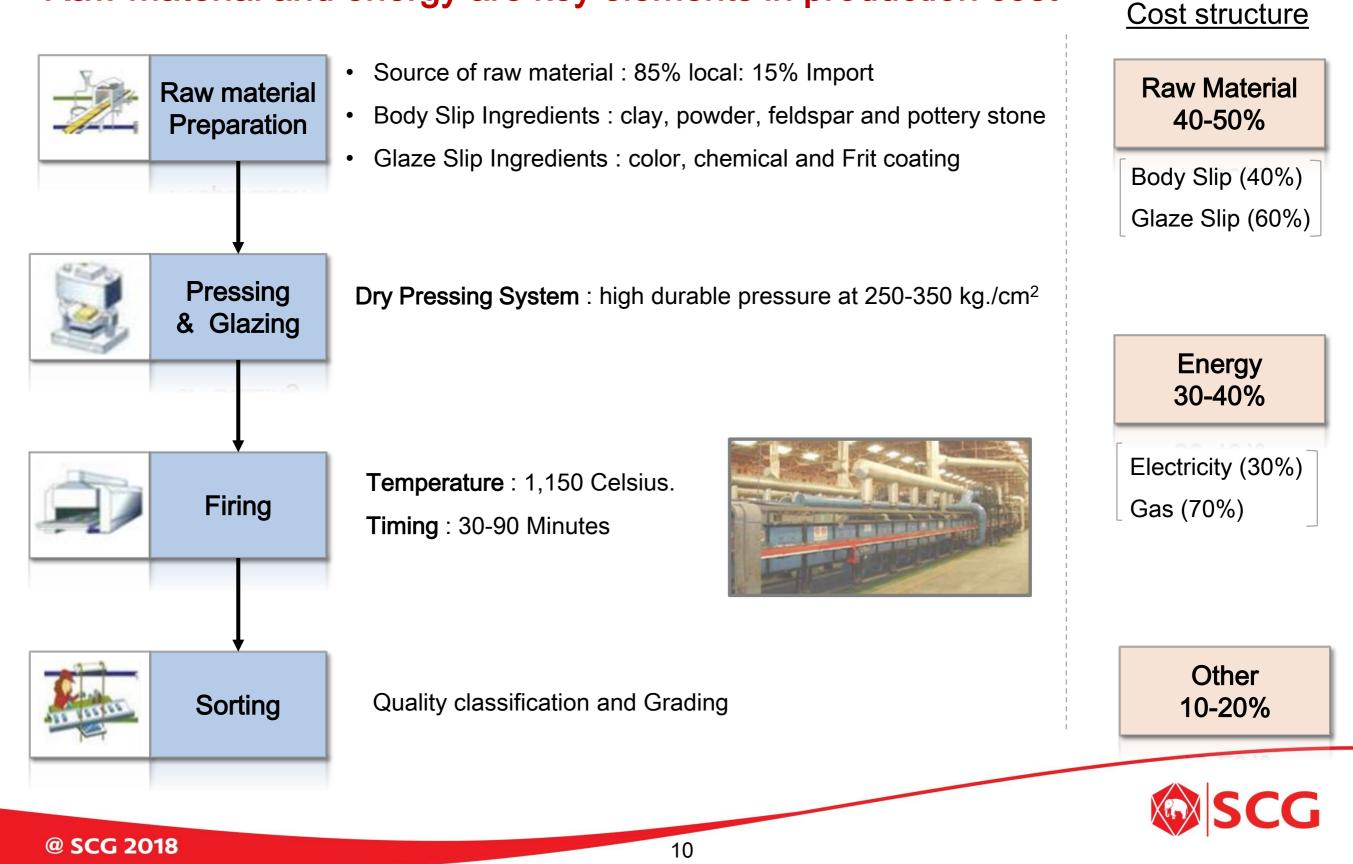
Section II: Basic Knowledge Product Portfolio and Segmentation (2)

Variety of product and application portfolio serving customer needs in all segmentations



Ceramic Production Process


Raw material and energy are key elements in production cost



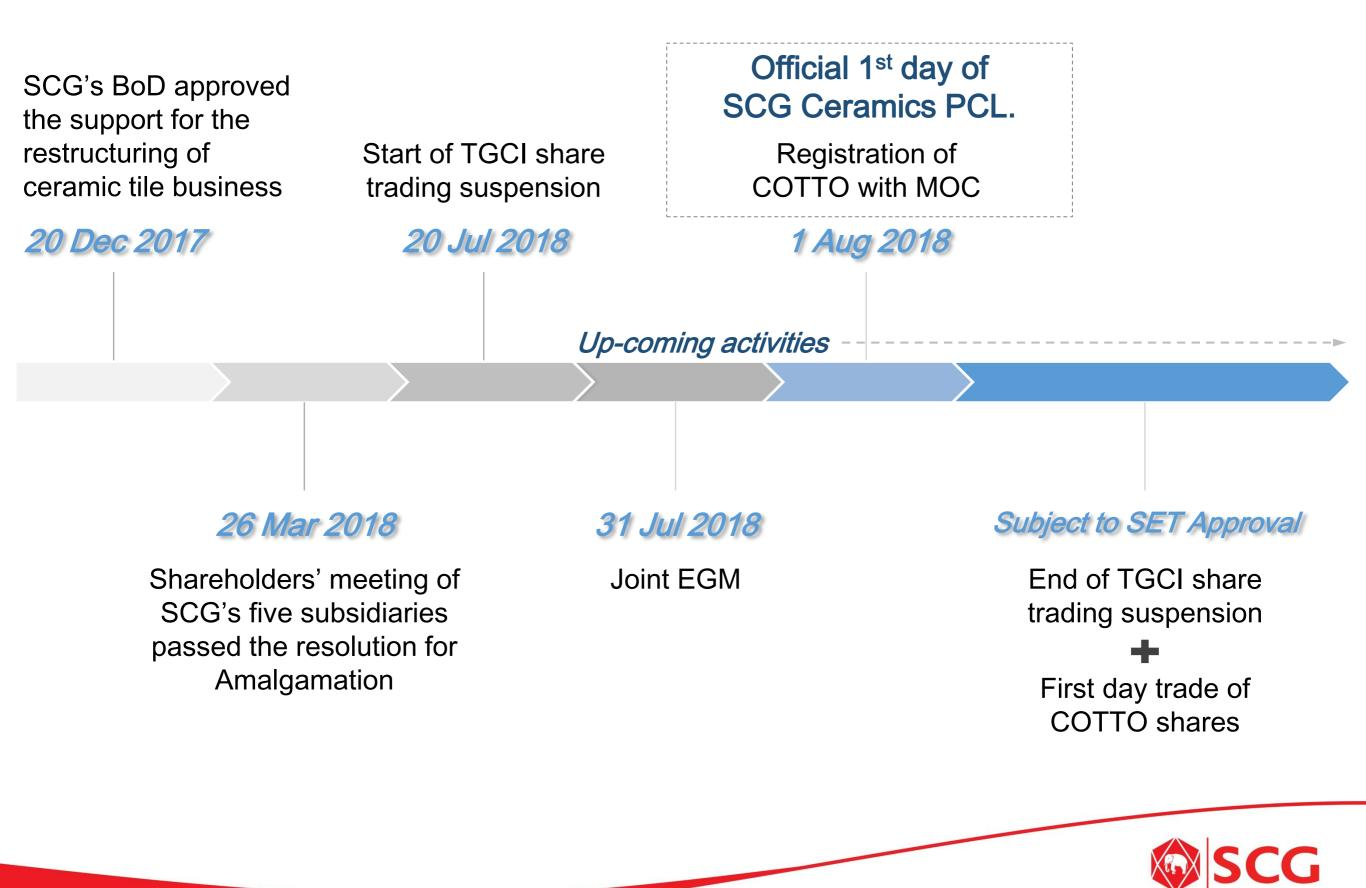


Amalgamation & Timeline

To strengthen our competitive advantages in Thailand market



Amalgamation & Timeline



Strategic Directions

Optimization value of core business

- 1.1 Production allocation
- 1.2 Cost reduction
- **1.3 Production Improvement**



Accretive Value Creation

2.1 HVA Product

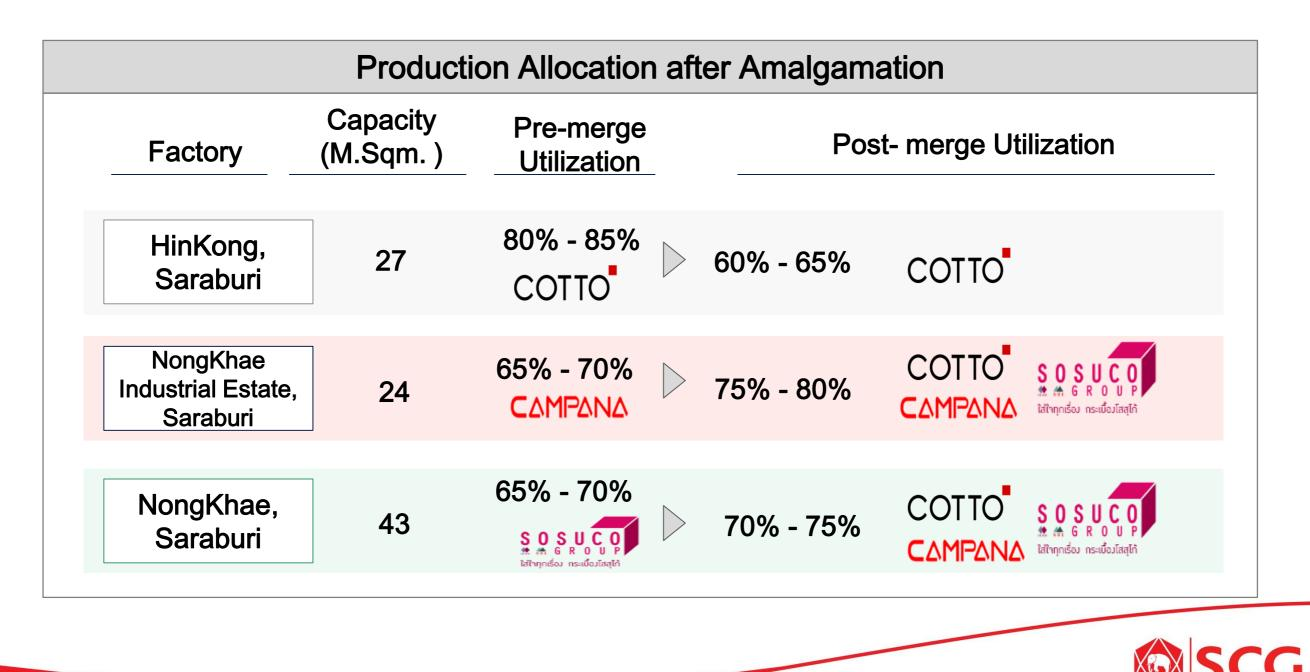
2.2 ONE-Stop service solution

2.3 Own ceramic outlet expansion

Section III: Key Movements for Thailand Business Strategic Directions - *Optimization value of core business*

1.1 Production Allocation - Transform 'brand-based' factory to 'cost-based' factory strategy

- Allocate production to the lowest cost factory and fully utilize capacity of kiln
- After reallocation, average 10-15% cost saving on production allocated



Strategic Directions - 1 Optimization value of core business

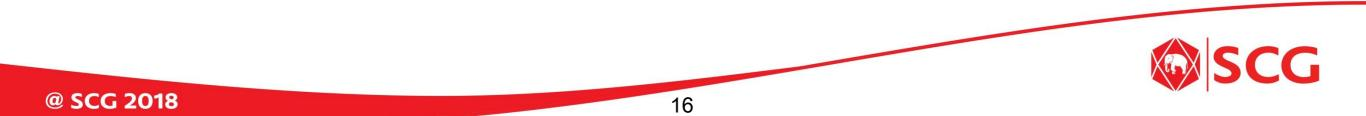
1.2 Cost Reduction through organization restructuring and product portfolio management



 Integrate business functions to promote greater efficiency and corporate profitability

• Reduce unnecessary SG&A cost such as Indirect charge which is expected to be approx. 1%-2% of total revenue

Product portfolio optimization



Strategic Directions - 1 Optimization value of core business

1.3 Production Improvement - Utilize knowledge sharing to leverage production technology for reducing energy cost and enhancing capability of producing sophisticated products

Examples of successful production improvement

 Continuously invest in Energy saving projects including Low Firing Energy, Solar cell, etc. to save energy consumption, significant cost of ceramic products.



Low Firing Energy (since 2012)



Dry Grinding (since 2014)



Digital Printing (Since 2000)

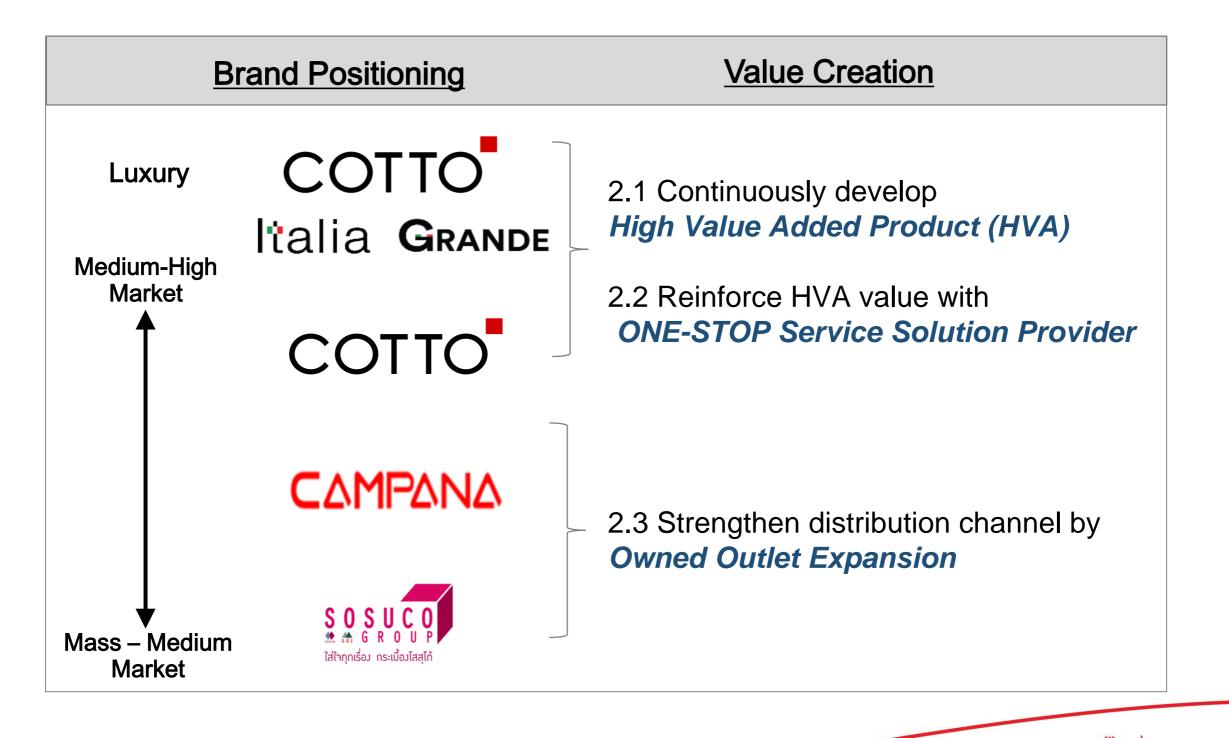


Water Jet Cutting (Since 2002)

 Enhance capability of producing sophisticated products



Create values from all segmentations



Strategic Directions - **2** Accretive value creation

2.1 High Value Added Product ("HVA") continuously improve High Value Added Product (HVA) to serve market demand and enhance profitability

Examples of High Value Added Product ("HVA")



COTTO Italia (2013) – Balza Series (1,800-2,100 Baht/sqm.)



COTTO Grande (2016) –CEMENT EBONY Series (4,500-6,000 Baht/sqm.)

Strategic Directions - **2** Accretive value creation

Examples of High Value Added Product ("HVA")

X-Porcelain(2016) ONCE Series (550-650 Baht/sqm.)





Super Glossy Tiles (2017) Ritz Marble Series (1,100-1,300 Baht/sqm.)

CG

Strategic Directions - 2 Accretive value creation

2.2 ONE-STOP Service Solution provider - offer variety of service including designing, product souring and installation to enhance competitive edges



Design

Provides <u>full-service of</u> <u>design</u> to suit customer's specific preference



Contact Point




CΔΜΡΔΝΔ





Technical & Installation

"<u>Great expertise</u>" in Afterservice installation and maintenance



Sourcing

Offer variety of products,

more variety of design,

brand, function usage and

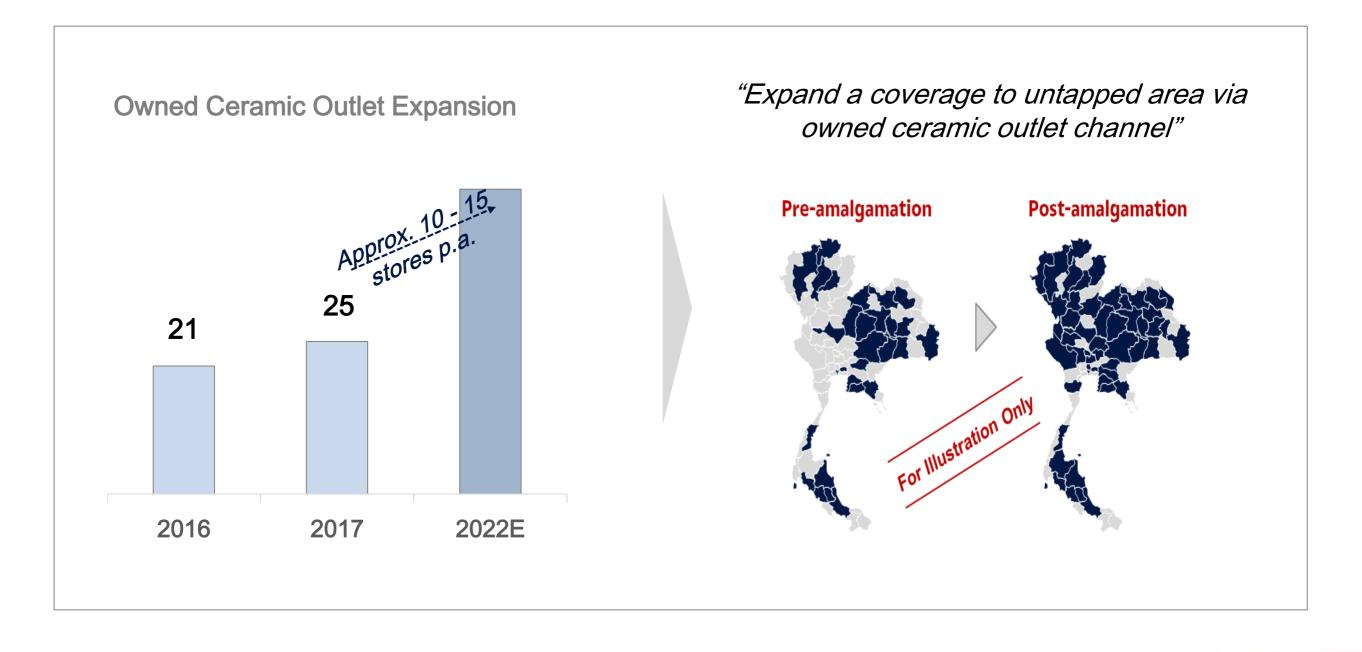
cover all segments

COTTO

กลังเซรามิค

Strategic Directions - **2** Accretive value creation

2.3 Owned ceramic outlet expansion 10-15 stores per year, to increase market coverage and profitability





Q & A



@ SCG 2018